

3-electrode sensor for industrial safety applications e.g. gas odorization Class leading stability | Highly selective | Fast response

Performance Characteristics		
Measurement Range	0 - 100 mg/m ³	
Sensitivity	140 ± 50 nA/mg/m ³	
Response Time (T ₉₀)	≤ 40 s at 2 min gas exposure	
Baseline (in clean air)	< ± 200 nA	
Baseline (in clean air)	< ± 1.5 mg/m ³	
Linearity	< 5% of full scale	
Repeatability	< 2%	

* at midpoint sensitivity

Operating Conditions		
Temperature Range	-10°C to +40°C	
Humidity Range	15% to 90% r.h. non-condensing	
Pressure Range	800 – 1200 hPa	
Recommended Load Resistor	33 Ohm	
Bias Voltage	+150 mV	
Recommended Orientation	sensor front pointing downwards or sidewards	

Lifetime	
Long Term Output Drift	< 10% per 6 months
Expected Operating Life	> 18 months in air
Recommended Storage conditions	5-20°C in sealed container
Warranty	12 months from date of dispatch

Performance and lifetime data are based on conditions at 20°C, 50% r.h. and ambient pressure.

Available Formats		
Name Part Number Weight	Drawing	
4S AN091400 ~4.6 g	jar Label (6x10mm)	
7S AN091700 ~6.9 g	Your Label (45x10mm)	
Mini AN091000 ~2.4 g	ar Labe	
Classic 4 pin AN091C00 ~3.1 g	Four Label (Soct Omm)	
Classic 8 pin compatible AN091B00 ~3.1 g	lour Labe Extorm	
Other customer specific formats upon request		

IMPORTANT NOTE:

Connection should be made via PCB sockets only. Soldering to pins will render your warranty void.

Intrinsic Safety Data	
Maximum o/c Voltage	< 1.3 V
Maximum s/c Current	< 1.0 A

SAFETY NOTE

This sensor is designed to be used in safety critical applications. To ensure that the sensor and/or instrument in which it is used, are operating properly, it is a requirement that the function of the device is confirmed by exposure to target gas (bump check) before each use of the sensor and/or instrument. Failure to carry out such tests may jeopardize the safety of people and property.

Sensorix GmbH | www.sensorix.com | sales@sensorix.com | +49 228 763741-0



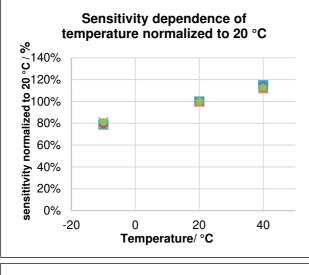
THT 100

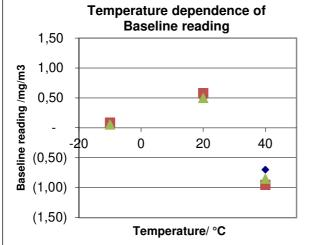
Electrochemical Gas Sensor for Tetrahydrothiophene



sensors made in germany

Temperature performance





Temperature Coefficients		
Temperature	Sensitivity	Zero Current
-10 °C	80 %	0.1 mg/m3
20 °C	100 %	0.5 mg/m3
40 °C	113 %	-0.8 mg/m3

Temperature data are taken from a typical batch

Cross Sensitivity & Filter		
Gas concentration	Reading after 5 min	
CH ₄ 100 Vol%	0 mg/m ³	
N ₂ 100 Vol%	0 mg/m³	
CO ₂ 5000 ppm	0 mg/m ³	
H ₂ 1 Vol%	> 200 mg/m ³ * (tbc)	
CO 100 ppm	2 mg/m ³ (tbc)	
tert-butyl mercaptan 10 mg/m ³	3 mg/m ³ * (tbc)	
Triethylene glycol	Yes **	
Hydrocarbons % range	0 mg/m ³	
H ₂ S 20 ppm	0 mg/m ³ (Filter***)	
Filter Capacity	~200 ppm x h H_2S	
Cianala halaw hasaling are stated as 0		

Signals below baseline are stated as 0.

tbc = to be confirmed

* Readings of individual cells were found to differ significantly.

** Even small amounts of this substance were found to give considerable readings. Kinetics are slow compared to target gas resulting in steadily increasing signals and lengthy recovery times.

*** Cross sensitivity depends upon filter status and will increase when filter is depleted.

Whilst Sensorix cells are designed to be highly specific to the gas they are intended to measure, they will still respond to some degree to various other gases. The table above is not exclusive and other gases not included in the table may still cause a sensor to react. The cross-sensitivity values quoted are based on tests conducted on a small number of sensors. They are intended to indicate sensor response to gases other than the target gas. Sensors may behave differently with changes in ambient conditions and any batch may show significant variation from the values quoted. Therefore, interfering gases should not be used for calibration.

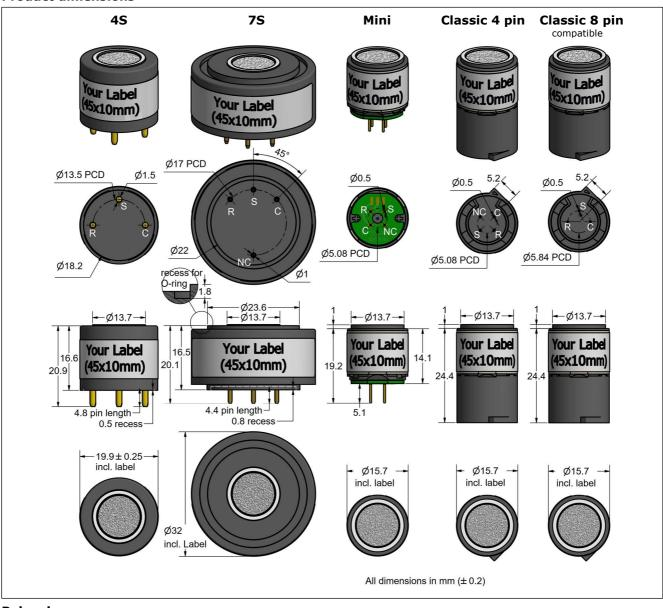


THT 100

Electrochemical Gas Sensor for Tetrahydrothiophene



Product dimensions



Poisoning

Sensorix cells are designed for operation in a wide range of environments and harsh conditions. However, it is important that exposure to high concentrations of solvent vapors is avoided, both during storage, fitting into instruments, and operation. When using sensors with printed circuit boards (PCBs), degreasing agents should be used before the sensor is fitted.

Recycling

At the end of the product's life, do not dispose of any electronic sensor, component or instrument in the domestic waste, but contact the instrument manufacturer or Sensorix for disposal instructions. Sensorix will take back sensors for professional recycling.

Every effort has been made to ensure the accuracy of this document at the time of printing. In accordance with the company's policy of continued product improvement Sensorix GmbH reserves the right to make product changes without notice. No liability is accepted for any consequential losses, injury or damage resulting from the use of this document or from any omissions or errors herein. The data is given for guidance only. It does not constitute a specification or an offer for sale. The products are always subject to a program of improvement and testing which may result in some changes in the characteristics quoted. As the products may be used by the client in circumstances beyond the knowledge and control of Sensorix GmbH, we cannot give any warranty as to the relevance of these particulars to an application. It is the clients' responsibility to carry out the necessary tests to determine the usefulness of the products and to ensure their safety of operation in a particular application.

Performance characteristics on this data sheet outline the performance of newly supplied sensors. Output signal can drift below the lower limit over time.

Sensorix GmbH | www.sensorix.com | sales@sensorix.com | +49 228 763741-0

